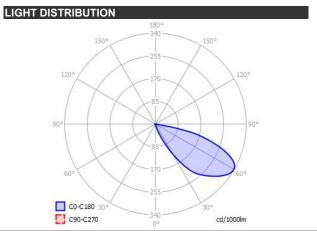
VIGO XL

SPECIFICATIONS		
MOUNTING		WALL
POWER	[W]	12,5
LAMP		built-in LED
LUMINOUS FLUX*	[lm]	1440
LIGHT COLOUR	[K]	3000
CRI		>90
BEAM ANGLE	[°]	-
AVERAGE LIFETIME	[h]	L80/B50.000
LUMINOUS EFFICACY	[lm/W]	115

POWER SUPPLY [V] [A] 220-240V AC 50/60 Hz
LED-DRIVER INCLUDED
DIMMING NO
THROUGH-WIRING YES

MATERIAL ALUMINUM INGRESS PROTECTION IP65
PROTECTION CLASS I INET WEIGHT [kg] 1,00
GROSS WEIGHT [kg] 1,10

COLOUR (HOUSING) WHITE ~RAL9003 COLOUR (HOUSING) BLACK ~RAL9005 DISTRIBUTION



*Luminous flux values are nominal LED data at a operating temperature of 25° C

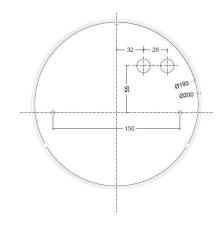
OPTIONS / OPTIONAL ACCESSORIES

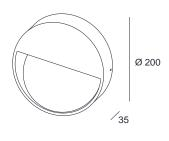
Colours

white black

MOUNTING DIMENSIONS

FIXTURE DIMENSIONS













IP65

DLS LIGHTING

_

www.dlslighting.com

